

A Disaster Drill will be conducted throughout Osaka on Friday, September 4, 2015!!

11AM: Earthquake!!

(Announced over public address (PA) system – both indoors and outdoors)

11:03AM: Tsunami Warning!!

(Announced through "Area Mail"/Emergency Alert Message : This is not the alarm for the Earthquake Early Warning)

X Some municipalities may send another alert message after sending the prefecture-wide alert message.

Everyone in Osaka will have the opportunity to plan, act, and review their actions (see below):

Plan out what actions you will take during an earthquake/tsunami







Review your actions and make improvements to your plan



Drill notification methods:

■ In the city/town

Outdoor **Public address** loudspeakers (PA) System

Announcements in Public Transportation (e.g. trains)

11:03 AM (approx.)

"Area Mail"/ Emergency Alert Message (available for compatible models only)

Your phone will ring even if it is in silent mode! X Ask your cell-phone company for details on whether your phone is a

compatible model X Some municipalities may send another alert message after the

prefecture-wide alert message. * Maximum availability ratio was 80.1% (as of the end of March 2015)

Members only>

Starting at 11:00 AM: .

- Osaka Disaster Prevention Information Message
- Yahoo! Disaster Newsflash 「防災速報」App
- NTT DoCoMo Earthquake Emergency Drill 「地震防災訓練」App

%Please set the time at 11:00 AM for your NTT DoCoMo「地震防災訓練」App.

■ Via Cell Phone

· "Area Mail" / Emergency Alert Message

Osaka Disaster Prevention Information Message · Yahoo! JAPAN Disaster

Newsflash「防災速報」App

Drill「地震防災訓練 JApp

••• available for compatible models only

> available for Members only

NTT DoCoMo Earthquake Emergency










Osaka 8.8 Million Drill Executive Committee





Make a disaster preparedness plan, and act accordingly during the drill on Friday, September 4th!

During an earthquake, **protect yourself** first Once the shaking has stopped, **find an escape** to prepare for tsunamis

When you feel a tremor:

- If indoors, take cover under a table
- If outdoors, watch out for collapsing walls or other falling objects



After the emergency earthquake broadcast:

- A tremor will occur in a matter of seconds
- Be sure to protect yourself first before taking any course of action



When the shaking stops:

- Turn off all stoves and put out any fires immediately
- Open the front door to secure a means for escape - do
- NOT panic
- Watch out for fallen objects such as tiles and glass
- Call out to your neighbors and evacuate together
- Walk (do NOT run) to safety, with minimal luggage



Areas with high risk of floods:

- Flee from tsunamis by going to at least the third floor of a concrete building or other higher ground
- Do NOT return to your original location until the tsunami warning or advisory is

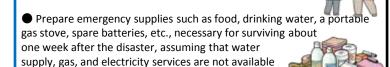


Being prepared can save your life

Prepare beforehand to minimize damage

It is important to always be prepared for an emergency so you can take action in a quick and calm manner.

 Have an emergency survival kit on hand Pack your emergency bag with survival kit items, such as food, drinking water, medicine, a radio, a flashlight, valuables, etc. that you can tak with you right away at anytime *Make sure it is light enough to carry



- Make your home a safer place
- · Use clasps and/or fasteners to secure furniture and large electrical appliances
- · Attach anti-shatter films to windows
- Reinforce your house against earthquakes
- Check your evacuation shelter and escape route
- Determine a contact method and meeting place for emergencies



weather/earthquake/tsunami information, evacuation advisories or orders, and other urgent messages during an emergency. Strongly recommended for those whose cell phones cannot receive Area Mail/Emergency Alert Messages. Sign up now!

おおさか防災情報メール

XYou can register by scanning this QR code with your cell phone.

(Please send a blank message)



Yahoo! JAPAN "Disaster Newsflash"「防災速

For the disaster drill, notifications will only be available from this cell phone application and not from the Yahoo! JAPAN website. Be sure to install the "Disaster Newsflash"「防災速報」 App to receive push notifications on earthquakes, heavy rain, or tsunamis. (In Japanese only)




NTT DoCoMo Earthquake Emergency Drill「地震防災訓 練JApp

XOther smart phones besides DoCoMo can be used. When you set the date and time for the emergency drill beforehand, the emergency buzzer will ring on the day of the drill. After you hear the emergency buzzer, you can practice your evacuation procedures.



Also please be aware that if your smartphone is on "manner mode, the emergency buzzer will not ring. *Note: This App is only available in Japanese





Osaka 8.8 Million Drill Executive Committee

大阪880万人訓練

Search

Contact Information 06-6941-0351 (Main Number) 06-6910-8001 (c

ai City 072-228-7605 and calling